

Jaipur Engineering college and research centre, Shri Ram ki Nangal, via Sitapura

Academic year-2020-21

RIICO Jaipur- 302 022.

GENERAL FEEDBACK FORM ABOUT DEPARTMENT

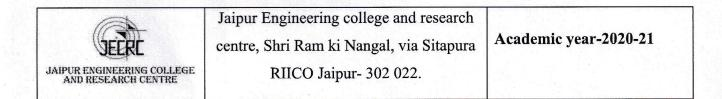
TOTAL RESPONSE-125

	1	2	3	4	5
1	6	11	16	46	46
2	4	8	16	36	61
3	5	8	22	41	49
4	6	9	18	41	51
5	6	8	22	39	50
6	4	4	14	47	56
7	6	5	24	41	49
8	3	4	18	51	49
9	1	5	14	39	66
10	6	5	20	39	55
11	4	4	15	43	59
12	6	7	16	41	55

章

Head & apartment

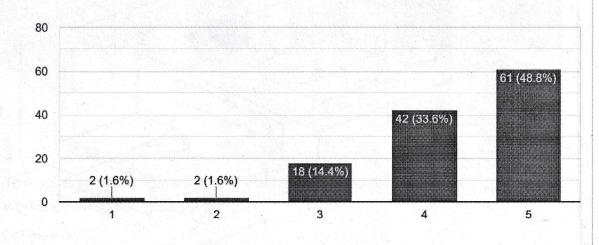
Mechanical Engineering 1|Page JECRC, Jaipur



To what extent you agree with the level of qualified and experienced faculty members.

125 responses

靈

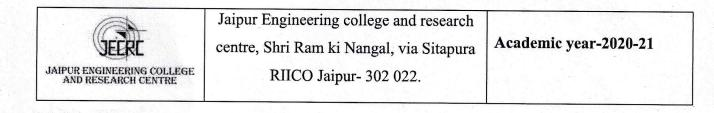


Head opartment

Mechanical Engineeria 2 | F JECRC, Jaipur

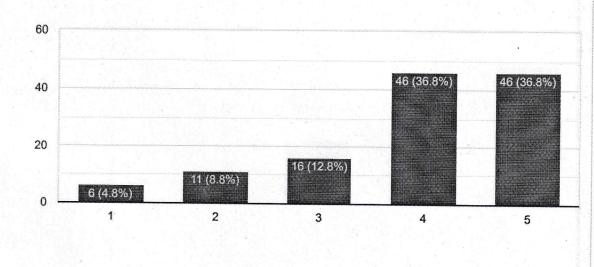
2 | Page

14.7.4



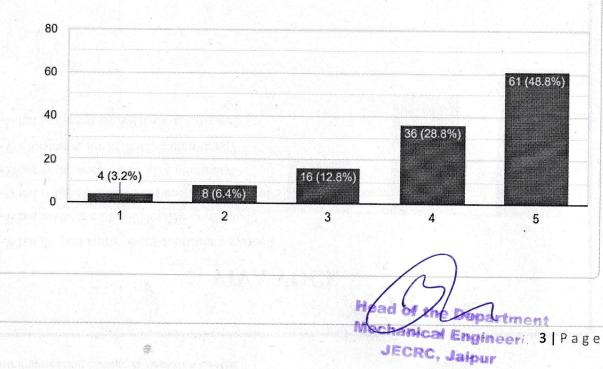
To what extent you agree with the level of project-based learning, practical knowledge and practical classes.

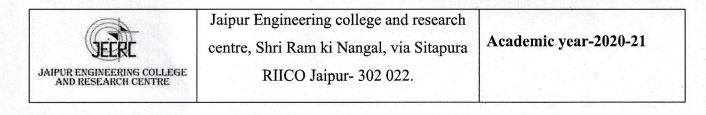


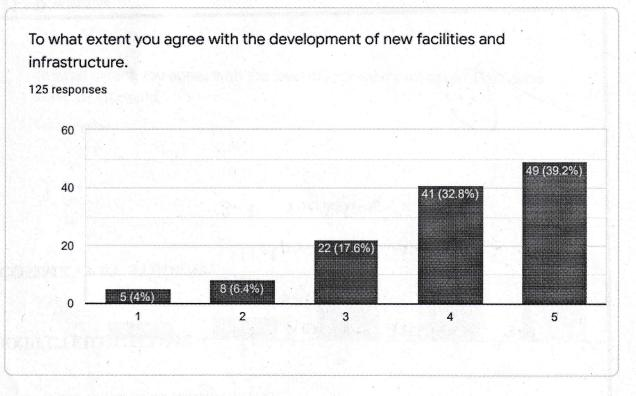


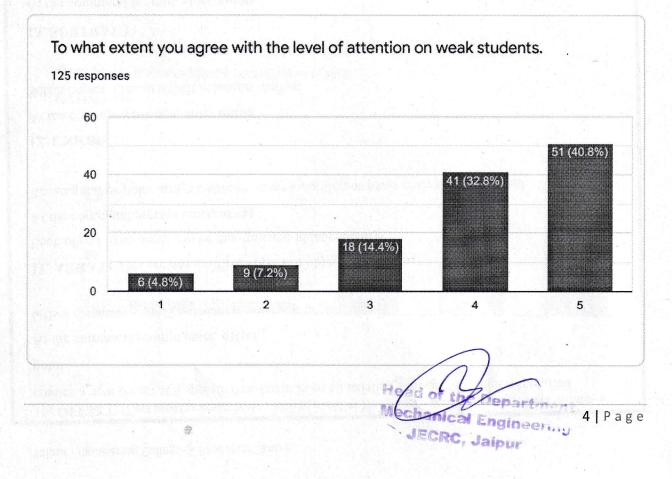
To what extent you agree with the level of co-curriculum activities, workshop, seminar and events.

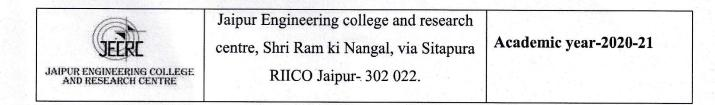












To what extent you agree with the level of entrepreneurship and Industrial visits for students. 125 responses

3

4

5

To what extent you agree with level of quality of teaching methodology, theoretical knowledge of faculty members.

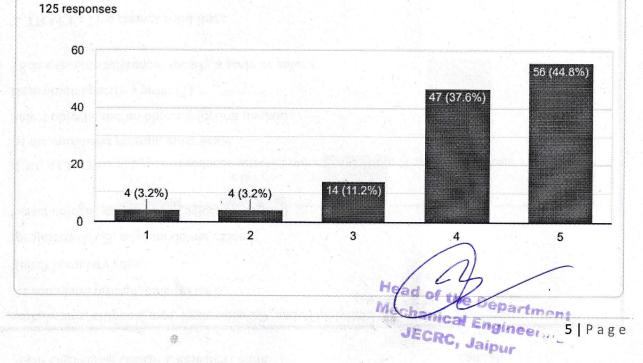
8 (6.4%)

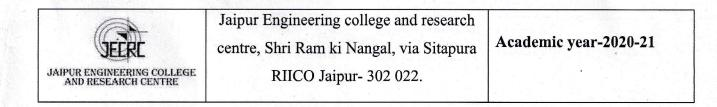
2

6 (4.8%)

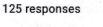
1

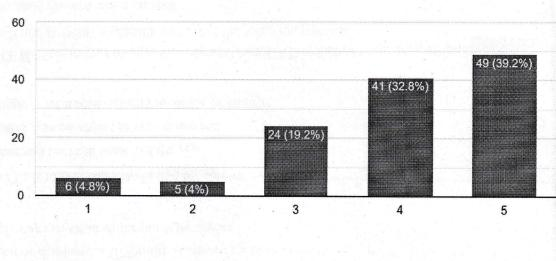
0

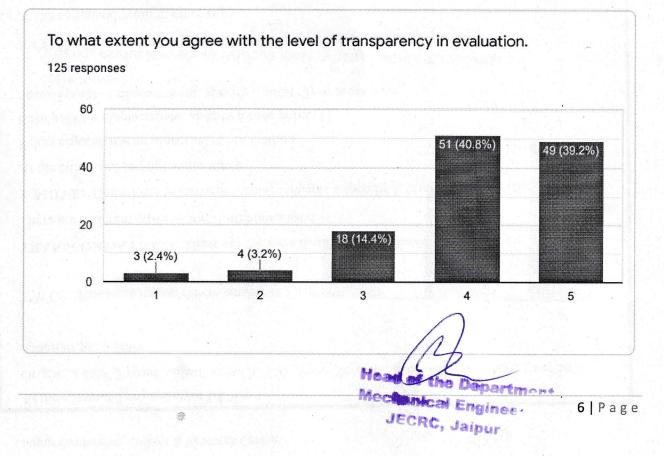


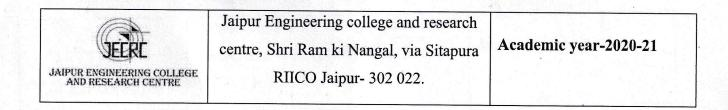


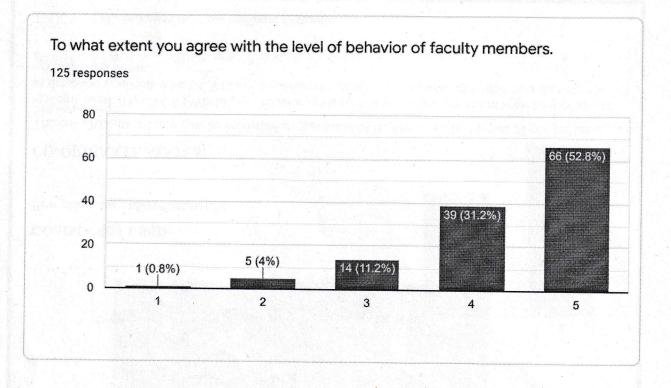
To what extent you agree with the level of delivery of content beyond syllabus.

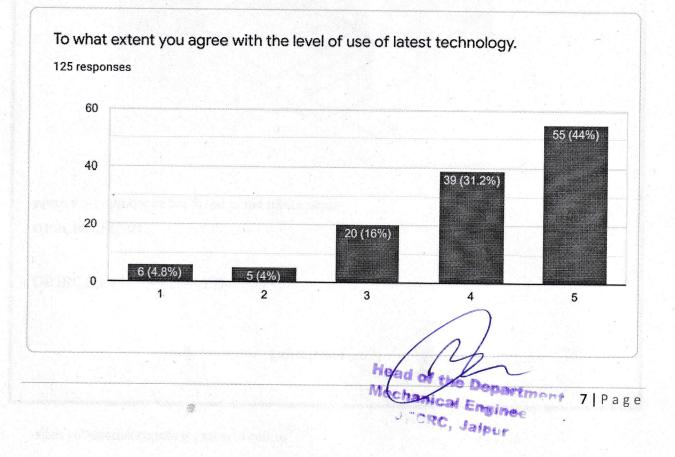


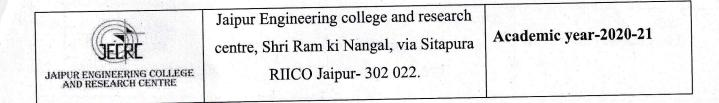








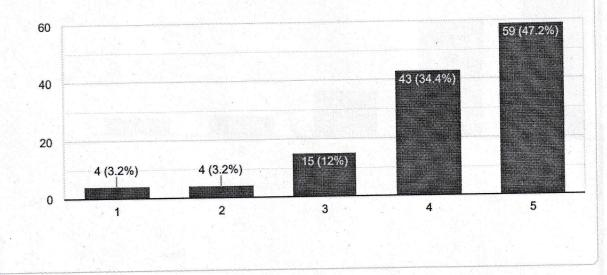




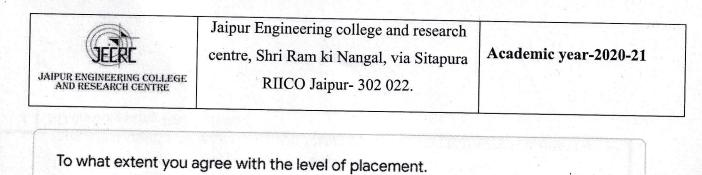
To what extent you agree with the level of quality and availability of books in library.

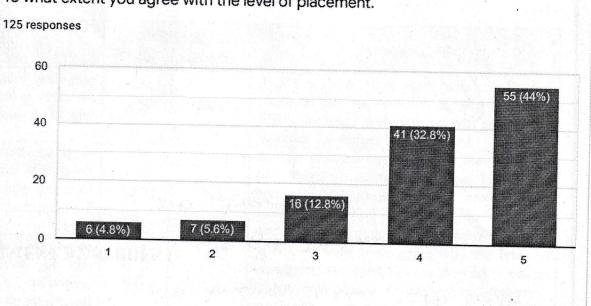
125 responses

靈



Hel oartment Mechanical Engine "CRC, Jaipur





the Department Mechanical Enginee ut CIRC, Jaipur

-



Jaipur Engineering college and research

centre, Shri Ram ki Nangal, via Sitapura

RIICO Jaipur- 302 022.

General feedback about department forms received from students and summary as follows:

	Responses				
Parameters	<60% ≥60%		Action taken		
To what extent you agree with the level of qualified and experienced faculty members.	4.2	95.8	95.8% Students were agree with the level of qualified and experienced faculty members. FDPs, technical webinars etc will be done by faculties for further improvement.		
To what extent you agree with the level of project- based learning, practical knowledge and practical classes.	13.6	86.4	86.4% students agree with the level of project-based learning, practical knowledge and practical classes. More project-based learning, practical knowledge and practical classes will introduce for the improvement.		
To what extent you agree with the level of co- curriculum activities, workshop, seminar and events.	9.6	90.4	90.4% students were agree with the level of co-curriculum activities, workshop, seminar and events. More co-curriculum activities, workshop, seminar and events will introduced for the improvement.		
To what extent you agree with the development of new facilities and infrastructure.	10.4	89.6	89.6% students were agree with the development of new facilities and infrastructure. More development of new facilities and infrastructure will introduced for improvement.		
To what extent you agree with the level of attention on weak students.	12	88	88% students were agree with the level of attention on weak students. More extra class will be held for weak students for improvement.		
To what extent you agree with the level of entrepreneurship and Industrial visits for students.	11.2	88.8	88.8% students were agree with the level of entrepreneurship and Industrial visits for students. More entrepreneurship and Industrial visits will introduce for improvement.		
To what extent you agree with level of quality of teaching methodology, theoretical knowledge of faculty members.	6.4	93.6	93.6% students were agree with level of quality of teaching methodology, theoretical knowledge of faculty members. More content beyond syllabus will be introduced for improvement.		
To what extent you agree with the level of delivery of content beyond syllabus.	8.8	91.2	91.2% students were agree with the level of delivery of content beyond syllabus. More PPT, videos and guest lectures will introduce for improvement.		

堂



Jaipur Engineering college and research centre, Shri Ram ki Nangal, via Sitapura

Academic year-2020-21

RIICO Jaipur- 302 022.

To what extent you agree with the level of transparency in evaluation.	5.6	94.4	94.4% students were agree with the level of transparency in evaluation. More notices and display of evalution sheet will intoduce for improvement.
To what extent you agree with the level of behavior of faculty members.	4.8	95.2	95.2% students were agree with the level of behavior of faculty members. More UHVs and ethical classes will introduce for improvement of behaviour of faculty members.
To what extent you agree with the level of use of latest technology.	8.8	91.2	91.2% students were agree with the level of use of latest technology. More Projector classes and camera classes were introduce for improvement.
To what extent you agree with the level of quality and availability of books in library.	6.4	93.6	93.6% students were agree with the level of quality and availability of books in library. More foreign authors books, journals, research papers, e-books etc. will introduce for improvement in departmental library.
To what extent you agree with the level of placement.	10.4	89.6	89.6% students were agree with the level of placement. More alumni lectures, CRT sessions etc. Were introduce for improvement.

R

1 01 (1) Department -

Mechanical Enginee 11 | Page JECRC, Jaipur