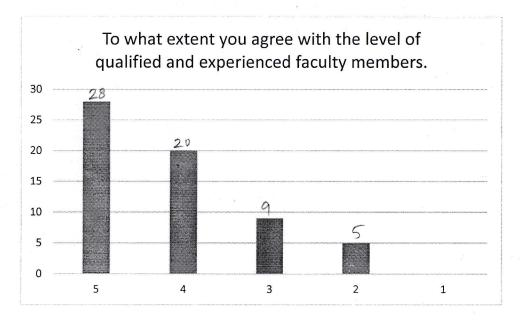
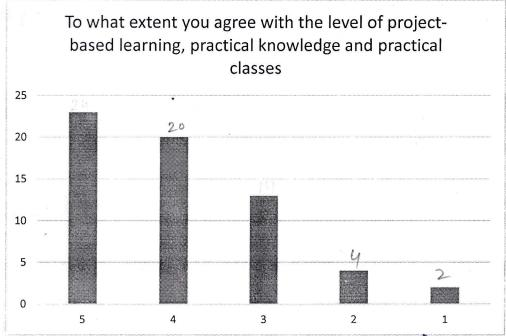


Academic year 2020-2021

Department of Electrical Engineering

General Feedback Form



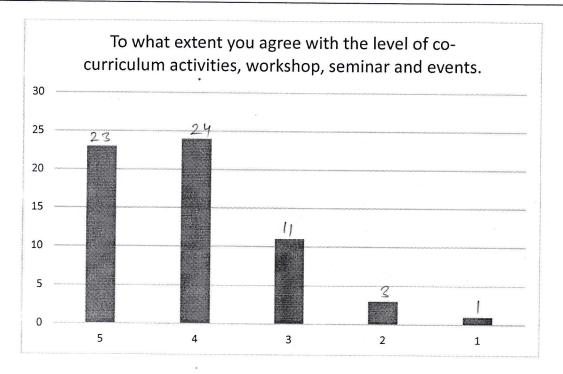


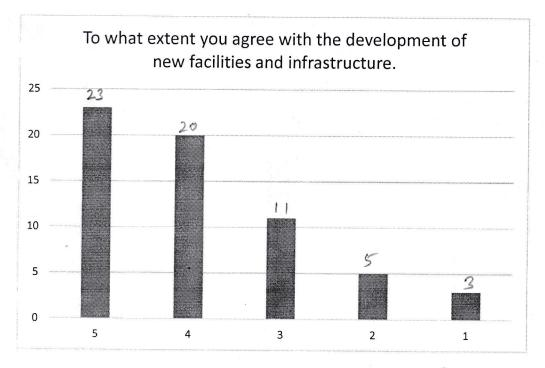
Head of the Department Electrical Engineering



Academic year 2020-2021

Department of Electrical Engineering





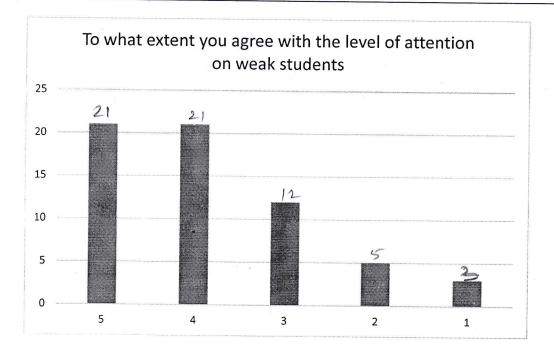
9

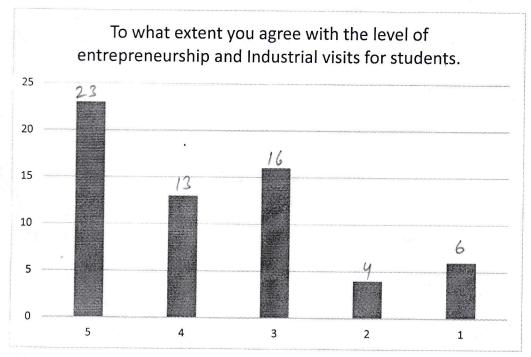
Head of the Department
Electrical Engineering
Electrical Engineering



Academic year 2020-2021

Department of Electrical Engineering

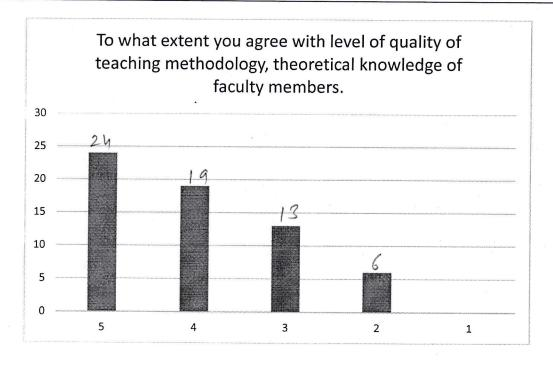


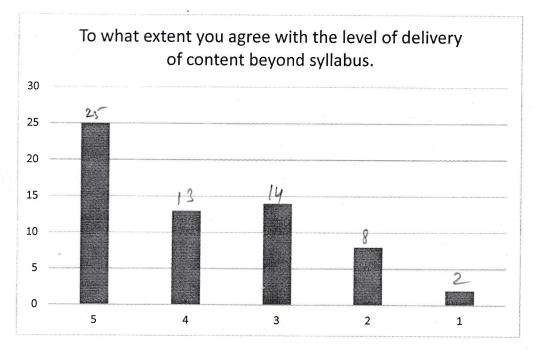




Academic year 2020-2021

Department of Electrical Engineering



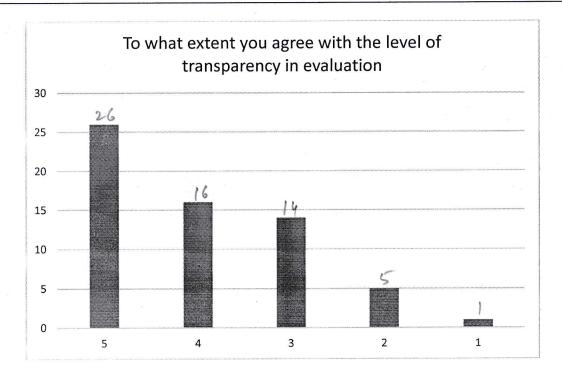


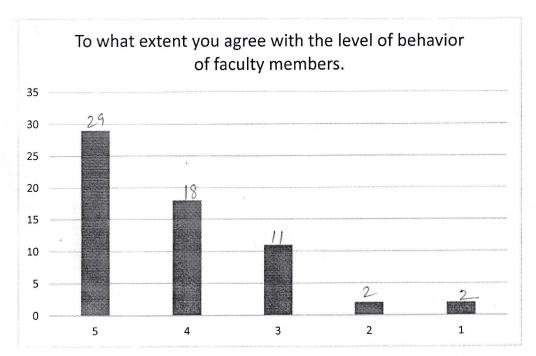
Ø.



Academic year 2020-2021

Department of Electrical Engineering

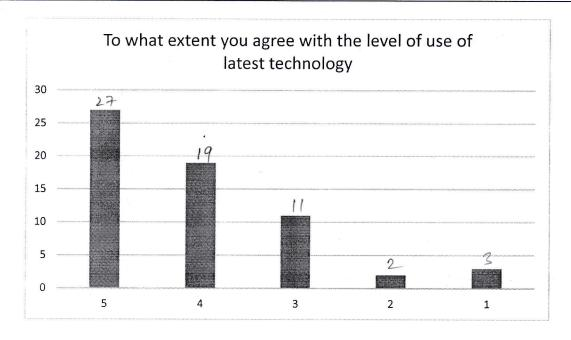


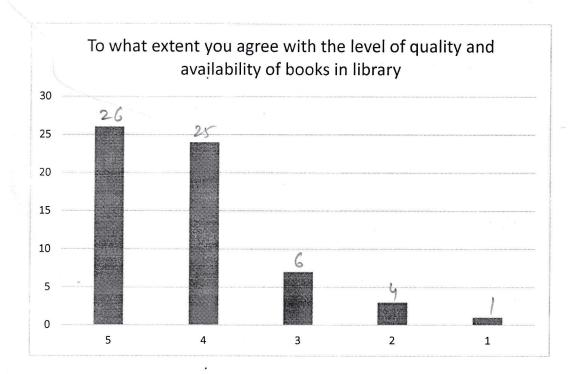




Academic year 2020-2021

Department of Electrical Engineering



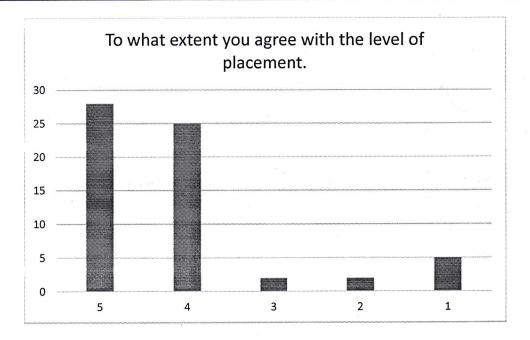


夔



Academic year 2020-2021

Department of Electrical Engineering



*



Academic year 2020-2021

Department of Electrical Engineering

General Feedback: Feedback forms received from students and its summary are as follows

Parameters	Responses		Action taken
	≥60	<60	
To what extent you agree with the level of qualified and experienced faculty members.	91.94%	8.06%	91.94 % students are agree in respect to the qualified and experienced faculty members
To what extent you agree with the level of project-based learning, practical knowledge and practical classes.	90.32%	9.68%	90.32% students are agree in this regard, so no action taken in this regard.
seminar and events.	93.55%	6.45%	Maximum students are happy with the level of activities and events planned and organized for their overall development, so no action taken in this regard.
To what extent you agree with the development of new facilities and infrastructure.	87.10%	12.90%	Maximum students are agree and appreciates the new facilities developed for their wellbeing.
or attention on weak students.	87.10%	12.90%	87.10 % students are agree on the attention given even though the faculties are advised to achieve the 100% satisfaction from students in this regard in future.
To what extent you agree with the level of entrepreneurship and Industrial visits for students.	33.87%	16.13%	92 97 9/ students and 11
To what extent you agree with level of quality of teaching methodology, heoretical knowledge of faculty nembers.	0.32%	9.68%	90.32 % students are agree in this regard, even though the faculties are advised to give their best while teaching any topic and put more creativity in delivery of the lectures.
delivery of content beyond synabus.	3.87%	16.13%	Maximum students are satisfied. Further HoD advised the faculties to do a thorough analysis of the reference books and fetch topics which will be useful for the students in regard to content beyond.
o what extent you agree with the level of transparency in evaluation.		9.68%	90.32 % students are agree in this regard, so no action taken.
o what extent you agree with the level 99 behavior of faculty members.		6.45%	Maximum students are happy with the level of behavior, so no action taken.
o what extent you agree with the level guide of latest technology.	1.94%	8.06%	91.94 % students are agree in this regard, so no action taken.
orary.	3.44%	6.56%	93.44% students are satisfied in this respect.
what extent you agree with the level splacement.	3.71%	11.29%	88.71% students are satisfied in this respect, so no action required.